Convex Functions (I)

Lijun Zhang <u>zlj@nju.edu.cn</u> <u>http://cs.nju.edu.cn/zlj</u>





Outline

Basic Properties

- Definition
- First-order Conditions, Second-order Conditions
- Jensen's inequality and extensions
- Epigraph
- Operations That Preserve Convexity
 - Nonnegative Weighted Sums
 - Composition with an affine mapping
 - Pointwise maximum and supremum
 - Composition
 - Minimization
 - Perspective of a function
- □ Summary



Outline


Basic Properties

- Definition
- First-order Conditions, Second-order Conditions
- Jensen's inequality and extensions
- Epigraph
- Operations That Preserve Convexity
 - Nonnegative Weighted Sums
 - Composition with an affine mapping
 - Pointwise maximum and supremum
 - Composition
 - Minimization
 - Perspective of a function
- □ Summary



Convex Function

f: Rⁿ → R is convex if
dom f is convex
θx + (1 − θ)y ∈ dom f, ∀θ ∈ [0,1], x, y ∈ dom f
∀θ ∈ [0,1], x, y ∈ dom f
f(θx + (1 − θ)y) ≤ θf(x) + (1 − θ)f(y)





Convex Function

- f: Rⁿ → R is convex if
 dom f is convex
 dx + (1 θ)y ∈ dom f, ∀θ ∈ [0,1], x, y ∈ dom f
 ∀θ ∈ [0,1], x, y ∈ dom f
 f(θx + (1 θ)y) ≤ θf(x) + (1 θ)f(y)
- □ $f: \mathbb{R}^n \to \mathbb{R}$ is strictly convex if ■ $\forall \theta \in (0,1), x \neq y$ $f(\theta x + (1 - \theta)y) < \theta f(x) + (1 - \theta)f(y)$



Convex Function

- $\Box f: \mathbf{R}^n \to \mathbf{R} \text{ is convex if}$
 - dom f is convex
 - $\theta x + (1 \theta)y \in \operatorname{dom} f, \forall \theta \in [0, 1], x, y \in \operatorname{dom} f$

$$\forall \theta \in [0,1], \ x, y \in \text{dom } f$$

- $f(\theta x + (1-\theta)y) \leq \theta f(x) + (1-\theta)f(y)$
- \Box *f* is concave if -f is convex
 - dom f is convex
- Affine functions are both convex and concave, and vice versa.



Extended-value Extensions

 \Box The extended-value extension of f is

$$\tilde{f}(x) = \begin{cases} f(x) & x \in \text{dom } f \\ \infty & x \notin \text{dom } f \end{cases}$$

Example

f(x) = f₁(x) + f₂(x), dom f = dom f₁ ∩ dom f₂
 f̃(x) = f̃₁(x) + f̃₂(x)
 f̃(x) = ∞, if x ∉ dom f₁ or x ∉ dom f₂



Extended-value Extensions

 \Box The extended-value extension of f is

$$\tilde{f}(x) = \begin{cases} f(x) & x \in \text{dom } f \\ \infty & x \notin \text{dom } f \end{cases}$$

Indicator Function of a Set C

$$\tilde{I}_C(x) = \begin{cases} 0 & x \in C \\ \infty & x \notin C \end{cases}$$



Zeroth-order Condition

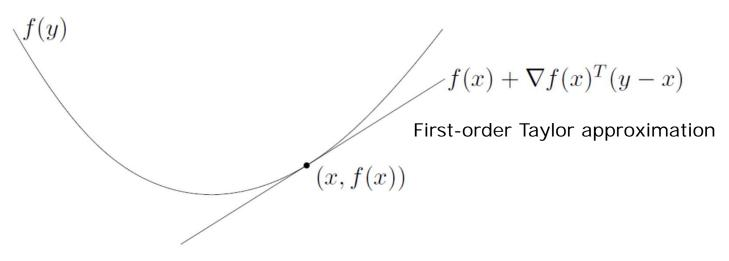
- DefinitionHigh-dimensional space
 - $f(\theta x + (1-\theta)y) \leq \theta f(x) + (1-\theta)f(y)$
- A function is convex if and only if it is convex when restricted to any line that intersects its domain.
 - $x \in \text{dom } f, v \in \mathbf{R}^n, t \in \mathbf{R}, x + tv \in \text{dom } f$
 - f is convex $\Leftrightarrow g(t) = f(x + tv)$ is convex
 - One-dimensional space



First-order Conditions

- □ *f* is differentiable. Then *f* is convex if and only if
 - dom f is convex
 - For all $x, y \in \text{dom } f$

 $f(y) \ge f(x) + \nabla f(x)^{\top} (y - x)$





First-order Conditions

- □ *f* is differentiable. Then *f* is convex if and only if
 - dom f is convex
 - For all $x, y \in \text{dom } f$

 $f(y) \geq f(x) + \nabla f(x)^{\top} (y - x)$

Local Information ⇒ Global Information
 ∇f(x) = 0 ⇒ f(y) ≥ f(x), ∀ y ∈ dom f
 f is strictly convex if and only if
 f(y) > f(x) + ∇f(x)^T(y - x)



Proof

 $\Box f: \mathbf{R} \to \mathbf{R} \text{ is convex} \Leftrightarrow f(y) \ge f(x) + f'(x)(y-x), x, y \in \text{dom } f$

Necessary condition: $f(x + t(y - x)) \le (1 - t)f(x) + tf(y), 0 \le t \le 1$ $\Rightarrow f(y) \ge f(x) + \frac{f(x + t(y - x)) - f(x)}{t}$ $\xrightarrow{t \to 0}{=} f(y) \ge f(x) + f'(x)(y - x)$

Sufficient condition:

 $\begin{aligned} z &= \theta x + (1 - \theta) y \\ f(x) &\geq f(z) + f'(z)(x - z) \\ f(y) &\geq f(z) + f'(z)(y - z) \end{aligned} \Rightarrow \begin{aligned} f(x) &\geq f(z) + (1 - \theta) f'(z)(x - y) \\ f(y) &\geq f(z) - \theta f'(z)(x - y) \end{aligned} \end{cases} \Rightarrow \begin{aligned} f(y) &\geq f(z) - \theta f'(z)(x - y) \\ \end{aligned}$

 $\Rightarrow \theta f(x) + (1-\theta)f(y) \geq f(z) \Rightarrow f(\theta x + (1-\theta)y) \leq \theta f(x) + (1-\theta)f(y)$



Proof

□ $f: \mathbf{R} \to \mathbf{R}$ is convex $\Leftrightarrow f(y) \ge f(x) + f'(x)(y-x), x, y \in \text{dom } f$ □ $\mathbf{R}^n \to \mathbf{R}$ is convex $\Leftrightarrow f(y) \ge f(x) + \nabla f(x)^\top (y-x), x, y \in \text{dom } f$ $g(t) = f(ty + (1-t)x), g'(t) = \nabla f(ty + (1-t)x)^\top (y-x)$ ■ f is convex $\Rightarrow g(t)$ is convex $\Rightarrow g(1) \ge g(0) + g'(0) \Rightarrow f(y) \ge f(x) + \nabla f(x)^\top (y-x)$





Proof

 $\Box f: \mathbf{R} \to \mathbf{R}$ is convex $\Leftrightarrow f(y) \ge f(x) +$ $f'(x)(y-x), x, y \in \text{dom } f$ $\square \mathbb{R}^n \to \mathbb{R}$ is convex $\Leftrightarrow f(y) \ge f(x) +$ $\nabla f(x)^{\top}(y-x), x, y \in \text{dom } f$ $g(t) = f(ty + (1-t)x), \quad g'(t) = \nabla f(ty + (1-t)x)^{\top}(y-x)$ $f(ty + (1 - t)x) \ge f(\tilde{t}y + (1 - \tilde{t})x)$ $+\nabla f(\tilde{t}y + (1 - \tilde{t})x)^{\mathsf{T}}(y - x)(t - \tilde{t})$ $\Rightarrow g(t) \ge g(\tilde{t}) + g'(\tilde{t})(t - \tilde{t}) \Rightarrow g(t)$ is convex \Rightarrow f is convex





Second-order Conditions

- □ *f* is twice differentiable. Then *f* is convex if and only if
 - dom f is convex
 - For all $x \in \text{dom } f$, $\nabla^2 f(x) \ge 0$

Attention ∇²f(x) > 0 ⇒ f is strictly convex f is strict convex ⇒ ∇²f(x) > 0 f(x) = x⁴ is strict convex but f"(0) = 0 dom f is convex is necessary, f(x) = 1/x²



- □ Functions on **R**
 - e^{ax} is convex on **R**, $\forall a \in \mathbf{R}$
 - x^a is convex on \mathbb{R}_{++} when $a \ge 1$ or $a \le 0$, and concave for $0 \le a \le 1$
 - $|x|^p$, for $p \ge 1$, is convex on **R**
 - log x is concave on \mathbf{R}_{++}
 - Negative entropy $x \log x$ is convex on \mathbf{R}_{++}



 \Box Functions on \mathbf{R}^n Every norm on \mathbf{R}^n is convex $f(x) = \max\{x_1, ..., x_n\}$ • Quadratic-over-linear: $f(x,y) = \frac{x^2}{y}$ ✓ dom $f = \{(x, y) \in \mathbb{R}^2 | y > 0\}$ $f(x) = \log(e^{x_1} + \dots + e^{x_n})$ $\max\{x_1, ..., x_n\} \le f(x) \le \max\{x_1, ..., x_n\} + \log n$ • $f(x) = (\prod_{i=1}^{n} x_i)^{1/n}$ is concave on \mathbf{R}_{++}^n • $f(X) = \log \det X$ is concave on \mathbf{S}_{++}^n



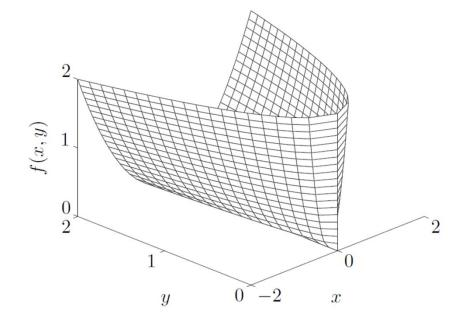
 \Box Functions on \mathbf{R}^n Every norm on \mathbf{R}^n is convex \checkmark f(x) is a norm on \mathbb{R}^n ✓ $f(\theta x + (1 - \theta)y) \le f(\theta x) + f((1 - \theta)y)$ $= \theta f(x) + (1 - \theta) f(y)$ $f(x) = \max\{x_1, ..., x_n\} = \max_{i} x_i$ $\checkmark f(\theta x + (1 - \theta)y) = \max_{i} \{\theta x_i + (1 - \theta)y_i\}$ $\leq \theta \max_{i} \{x_i\} + (1 - \theta) \max_{i} \{y_i\}$



 \Box Functions on \mathbf{R}^n

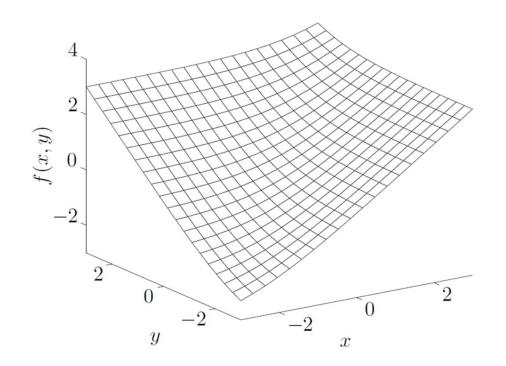
$$f(x,y) = \frac{x^2}{y}, \text{ dom } f = \{(x,y) \in \mathbb{R}^2 \mid y > 0\}$$

$$\checkmark \nabla^2 f(x,y) = \frac{2}{y^3} \begin{bmatrix} y^2 & -xy \\ -xy & x^2 \end{bmatrix} = \frac{2}{y^3} \begin{bmatrix} y \\ -x \end{bmatrix} \begin{bmatrix} y \\ -x \end{bmatrix}^{\mathsf{T}} \ge 0$$





□ Functions on \mathbb{R}^n ■ $f(x) = \log(e^{x_1} + \dots + e^{x_n})$

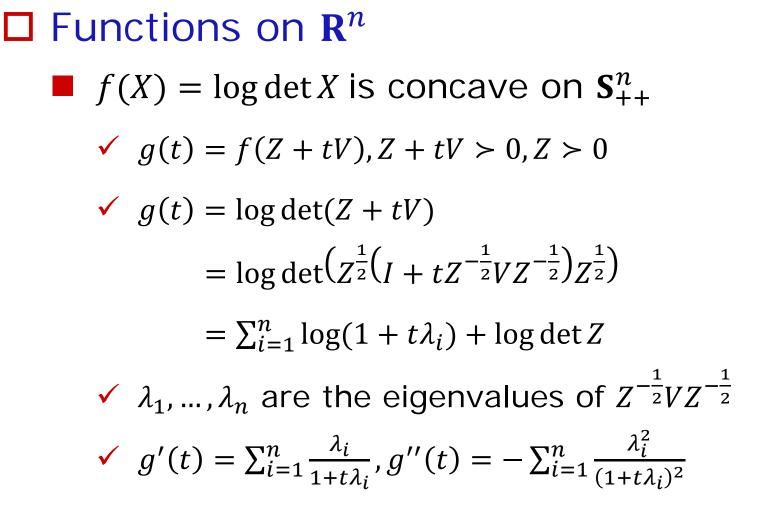




□ Functions on \mathbb{R}^n ■ $f(x) = \log(e^{x_1} + \dots + e^{x_n})$ $\checkmark \nabla^2 f(x) = \frac{1}{(1^T z)^2} ((1^T z) \operatorname{diag}(z) - zz^T)$ $\checkmark z = (e^{x_1}, \dots, e^{x_n})$ $\checkmark v^T \nabla^2 f(x) v = \frac{1}{(1^T z)^2} ((\sum_{i=1}^n z_i) (\sum_{i=1}^n v_i^2 z_i) - (\sum_{i=1}^n v_i z_i)^2) \ge 0$

✓ Cauchy-Schwarz inequality: $(a^{T}a)(b^{T}b) \ge (a^{T}b)^{2}$





det(*AB*) = det(*A*) det(*B*) <u>https://en.wikipedia.org/wiki/Determinant</u>



Sublevel Sets

 \square *a*-sublevel set

 $C_{\alpha} = \{x \in \text{dom } f \mid f(x) \leq \alpha\}$ $f(x) \text{ is convex} \Rightarrow C_{\alpha} \text{ is convex}, \forall \alpha \in \mathbf{R}$ $C_{\alpha} \text{ is convex}, \forall \alpha \in \mathbf{R} \Rightarrow f(x) \text{ is convex}$ $e.g., f(x) = -e^{x}$

 \square *a*-superlevel set

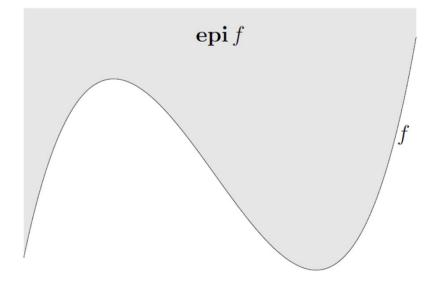
 $C_{\alpha} = \{ x \in \text{dom} f \mid f(x) \ge \alpha \}$

 $f(x) \text{ is concave} \Rightarrow C_{\alpha} \text{ is convex}, \forall \alpha \in \mathbf{R}$ $G(x) = (\prod_{i=1}^{n} x_i)^{\frac{1}{n}}, A(x) = \frac{1}{n} \sum_{i=1}^{n} x_i$ $\{x \in \mathbf{R}^{n}_{+} | G(x) \ge \alpha A(x)\} \text{ is convex}, \alpha \in [0,1]$



Epigraph

□ Graph of function $f: \mathbb{R}^n \to \mathbb{R}$ ■ {(x, f(x))|x ∈ dom f}
□ Epigraph of function $f: \mathbb{R}^n \to \mathbb{R}$ ■ epi f = {(x, t)|x ∈ dom f, f(x) ≤ t}





Epigraph

□ Epigraph of function $f: \mathbb{R}^n \to \mathbb{R}$ ■ epi $f = \{(x, t) | x \in \text{dom } f, f(x) \le t\}$

□ Hypograph ■ hypo $f = \{(x,t) | x \in \text{dom } f, t \le f(x)\}$

Conditions

f(x) is convex \$\Lefta\$ epi f is convex
 f(x) is concave \$\Lefta\$ hypo f is convex



Matrix Fractional Function $f(x,Y) = x^{\top}Y^{-1}x, \text{ dom } f = \mathbb{R}^{n} \times \mathbb{S}^{n}_{++}$ Quadratic-over-linear: $f(x,y) = x^{2}/y$ epi $f = \{(x,Y,t) | Y > 0, x^{\top}Y^{-1}x \leq t\}$ $= \left\{ (x,Y,t) \left| \begin{bmatrix} Y & x \\ x^{\top} & t \end{bmatrix} \ge 0, Y > 0 \right\}$

Schur complement condition

epi f is convex

- ✓ Linear matrix inequality
- ✓ Recall Example 2.10 in the book



Matrix Fractional Function $f(x, Y) = x^{\mathsf{T}} Y^{-1} x$, dom $f = \mathbf{R}^{\mathsf{n}} \times \mathbf{S}_{++}^{\mathsf{n}}$ Quadratic-over-linear: $f(x, y) = x^2/y$ epi $f = \{(x, Y, t) | Y > 0, x^{\top} Y^{-1} x \le t\}$ $= \left\{ (x, Y, t) \left| \left| \begin{array}{cc} Y & x \\ \gamma^{\mathsf{T}} & t \end{array} \right| \ge 0, Y > 0 \right\}$ Schur complement condition Linear Matrix Inequality $A(x) = x_1 A_1 + \dots + x_n A_n$ $\{x|A(x) \leq B\} = \{x|B - A(x) \in \mathbf{S}^{m}_{+}\}$



Application of Epigraph

□ First order Condition

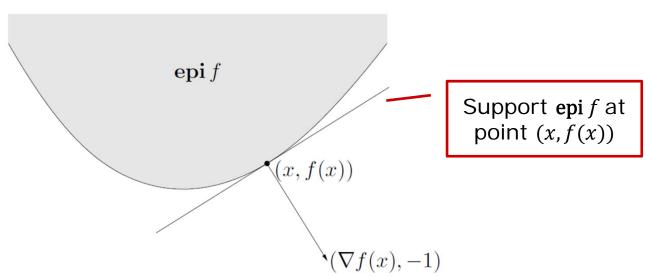
- $f(y) \ge f(x) + \nabla f(x)^{\mathsf{T}}(y x)$
- $(y,t) \in \operatorname{epi} f \Rightarrow t \ge f(y) \ge f(x) + \nabla f(x)^{\mathsf{T}}(y-x)$



Application of Epigraph

□ First order Condition

- $f(y) \ge f(x) + \nabla f(x)^{\mathsf{T}}(y x)$
- $(y,t) \in \operatorname{epi} f \Rightarrow t \ge f(x) + \nabla f(x)^{\mathsf{T}}(y-x)$ $(y,t) \in \operatorname{epi} f \Rightarrow \begin{bmatrix} \nabla f(x) \\ -1 \end{bmatrix}^{\mathsf{T}} \left(\begin{bmatrix} y \\ t \end{bmatrix} \begin{bmatrix} x \\ f(x) \end{bmatrix} \right) \le 0$





Jensen's Inequality

- Basic inequality
 - $\bullet \in [0,1]$
 - $f(\theta x + (1 \theta)y) \le \theta f(x) + (1 \theta)f(y)$

$\square K \text{ points}$ $\blacksquare \theta_i \in [0,1], \theta_1 + \dots + \theta_k = 1$ $\blacksquare f(\theta_1 x_1 + \dots + \theta_k x_k) \le \theta_1 f(x_1) + \dots + \theta_k f(x_k)$



Jensen's Inequality

Infinite points $p(x) \ge 0, S \subseteq \text{dom } f, \int_{S} p(x) \, dx = 1$ • $f\left(\int_{S} p(x)x \, dx\right) \leq \int_{S} f(x)p(x) \, dx$ $f(\mathbf{E}x) \leq \mathbf{E}f(x)$ ✓ $f(x) \le \mathbf{E}f(x+z)$, z is a zero-mean noisy Hölder's inequality $\frac{1}{p} + \frac{1}{q} = 1, p > 1$ $\sum_{i=1}^{n} x_i y_i \le \left(\sum_{i=1}^{n} |x_i|^p\right)^{\frac{1}{p}} \left(\sum_{i=1}^{n} |y_i|^q\right)^{\frac{1}{q}}$



Outline

Basic Properties

- Definition
- First-order Conditions, Second-order Conditions
- Jensen's inequality and extensions
- Epigraph
- Operations That Preserve Convexity
 - Nonnegative Weighted Sums
 - Composition with an affine mapping
 - Pointwise maximum and supremum
 - Composition
 - Minimization
 - Perspective of a function
- □ Summary



Nonnegative Weighted Sums

□ Finite sums

• $w_i \ge 0, f_i \text{ is convex}$

The set of convex functions is itself a convex cone

$$f = w_1 f_1 + \dots + w_m f_m \text{ is convex}$$

- Infinite sums
 - f(x, y) is convex in $x, \forall y \in \mathcal{A}, w(y) \ge 0$

$$g(x) = \int_{\mathcal{A}} f(x, y) w(y) \, dy \text{ is convex}$$

Epigraph interpretation

epi
$$(wf) = \{(x,t) | wf(x) \le t\}$$

$$\begin{bmatrix} I & 0 \\ 0 & w \end{bmatrix} \operatorname{epi} (f) = \{(x, wt) | f(x) \le t\}$$

epi
$$(wf) = \begin{bmatrix} I & 0 \\ 0 & w \end{bmatrix}$$
epi (f)





- $\Box f: \mathbf{R}^n \to \mathbf{R}$
- $\Box \ A \in \mathbf{R}^{n \times m}, b \in \mathbf{R}^n$
- □ Affine Mapping

g(x) = f(Ax + b)

- If f is convex, so is g.
- If f is concave, so is g.



Pointwise Maximum

 \Box f_1, f_2 is convex $f(x) = \max\{f_1(x), f_2(x)\}$ is convex with dom $f = \text{dom } f_1 \cap \text{dom } f_2$ $f(\theta x + (1 - \theta)y)$ = max{ $f_1(\theta x + (1 - \theta)y), f_2(\theta x + (1 - \theta)y)$ } $\leq \max\{\theta f_1(x) + (1 - \theta)f_1(y), \theta f_2(x) + (1 - \theta)f_1(y), \theta f_2(x)\}$ θ) $f_2(y)$ $\leq \theta \max\{f_1(x), f_2(x)\} + (1 - \theta) \max\{f_1(y), f_2(y)\}$ $= \theta f(x) + (1 - \theta)f(y)$

• f_1, \dots, f_m is convex $\Rightarrow f(x) = \max\{f_1(x), \dots, f_m(x)\}$



□ Piecewise-linear functions • $f(x) = \max\{a_1^T x + b_1, \dots, a_L^T x + b_L\}$

□ Sum of *r* largest components *x* ∈ **R**ⁿ, *x*_[1] ≥ *x*_[2] ≥ ··· ≥ *x*_[n] *f*(*x*) = ∑^r_{i=1} *x*_[i] is convex

max{*x*_{i1} + ··· + *x*_{ir} | 1 ≤ *i*₁ < ··· < *i*_r ≤ *n*}

Pointwise maximum of ^{n!}/_{r!(n-r)!} linear

functions



Pointwise Supremum

 $\Box \forall y \in \mathcal{A}, f(x, y) \text{ is convex in } x$ $g(x) = \sup_{y \in \mathcal{A}} f(x, y)$ $\text{ is convex with dom } g = \{x | (x, y) \in dom f \text{ for all } y \in \mathcal{A}, \sup_{y \in \mathcal{A}} f(x, y) < \infty\}$

Epigraph interpretation

epi
$$g = \bigcap_{y \in \mathcal{A}} \operatorname{epi} f(\cdot, y)$$

Intersection of convex sets is convex

Pointwise infimum of a set of concave functions is concave



Support function of a set

- $C \subseteq \mathbf{R}^n, C \neq \emptyset$
- $S_C(x) = \sup\{x^\top y | y \in C\}$

$$\operatorname{dom} S_C = \{ x | \sup_{y \in C} x^\top y < \infty \}$$



Maximum eigenvalue of a symmetric matrix

$$f(X) = \lambda_{\max}(X), \operatorname{dom} f = \mathbf{S}^m$$

$$f(X) = \sup\{y^{\mathsf{T}} X y \mid ||y||_2 = 1\}$$

Norm of a matrix

- $f(X) = ||X||_2$ is maximum singular value of X
- $\bullet \quad \text{dom } f = \mathbf{R}^{p \times q}$
- $f(X) = \sup\{u^{\mathsf{T}} X v \mid ||u||_2 = 1, ||v||_2 = 1\}$

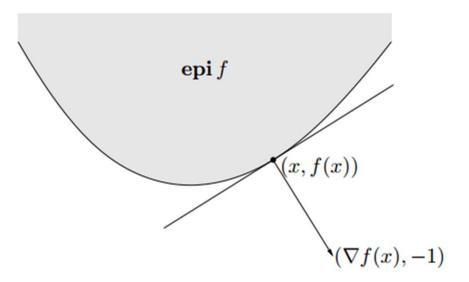


Representation

Almost every convex function can be expressed as the pointwise supremum of a family of affine functions.

 $f: \mathbf{R}^n \to \mathbf{R}$ is convex and dom $f = \mathbf{R}^n$

 $\Rightarrow f(x) = \sup\{g(x) | g \text{ affine, } g(z) \le f(z) \forall z \}$





Compositions

Definition
h:
$$\mathbf{R}^k \to \mathbf{R}, g: \mathbf{R}^n \to \mathbf{R}^k$$
f = h \circ g: $\mathbf{R}^n \to \mathbf{R}$
f(x) = h(g(x))
dom f = {x \in dom g | g(x) \in dom h}

Chain Rule

 $h: \mathbf{R} \to \mathbf{R}, g: \mathbf{R}^n \to \mathbf{R}$

 $\nabla^2 f(x) = h'(g(x))\nabla^2 g(x) + h''(g(x))\nabla g(x)\nabla g(x)^{\mathsf{T}}$



- $\square h: \mathbf{R} \to \mathbf{R}, g: \mathbf{R} \to \mathbf{R}$
 - \blacksquare h and g are twice differentiable
 - dom $g = \operatorname{dom} h = \mathbf{R}$

 $f^{\prime\prime}(x) = h^{\prime\prime} \big(g(x) \big) g^{\prime}(x)^2 + h^{\prime} \big(g(x) \big) g^{\prime\prime}(x)$

- f is convex, if $f''(x) \ge 0$
- $\quad \quad h^{\prime\prime} \geq 0, h^\prime \geq 0, g^{\prime\prime} \geq 0$

✓ *h* is convex and nondecreasing, *g* is convex ■ $h'' \ge 0, h' \le 0, g'' \le 0$

Is convex and nonincreasing, g is concave f(x) = h



- $\square h: \mathbf{R} \to \mathbf{R}, g: \mathbf{R} \to \mathbf{R}$
 - \blacksquare h and g are twice differentiable
 - dom $g = \operatorname{dom} h = \mathbf{R}$

 $f''(x) = h'' \big(g(x) \big) g'(x)^2 + h' \big(g(x) \big) g''(x)$

- f is concave, if $f''(x) \le 0$
- $\quad \quad h^{\prime\prime} \leq 0, h^\prime \geq 0, g^{\prime\prime} \leq 0$

✓ *h* is concave and nondecreasing, *g* is concave $h'' \le 0, h' \le 0, g'' \ge 0$

Is concave and nonincreasing, g is convex
Is convex



$\square h: \mathbf{R} \to \mathbf{R}, g: \mathbf{R}^n \to \mathbf{R}$

- Without differentiability assumption
- Without domain condition
- h(x) = 0 with dom h = [1,2], which is convex and nondecreasing
- $g(x) = x^2$ with dom $g = \mathbf{R}$, which is convex f(x) = h(g(x)) = 0• dom $f = \left[-\sqrt{2}, -1\right] \cup \left[1, \sqrt{2}\right]$



$\square h: \mathbf{R} \to \mathbf{R}, g: \mathbf{R}^n \to \mathbf{R}$

- Without differentiability assumption
- Without domain condition
- *h* is convex, \tilde{h} is nondecreasing, and *g* is convex \Rightarrow *f* is convex
- *h* is convex, \tilde{h} is nonincreasing, and *g* is concave \Rightarrow *f* is convex
- The conditions for concave are similar



Extended-value Extensions

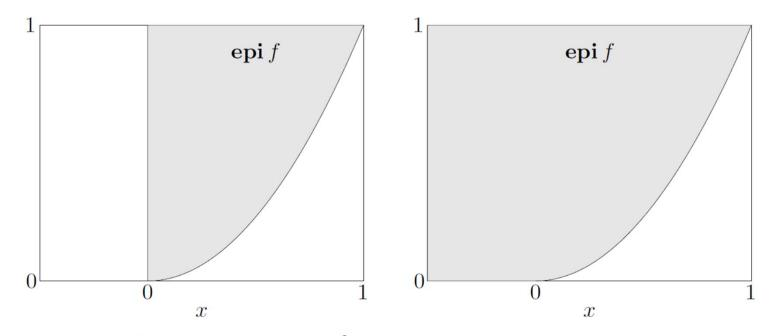


Figure 3.7 Left. The function x^2 , with domain \mathbf{R}_+ , is convex and nondecreasing on its domain, but its extended-value extension is *not* nondecreasing. *Right.* The function $\max\{x, 0\}^2$, with domain \mathbf{R} , is convex, and its extended-value extension is nondecreasing.



$\Box g \text{ is convex} \Rightarrow \exp g(x) \text{ is convex}$

- □ g is concave and positive $\Rightarrow \log g(x)$ is concave
- □ g is concave and positive $\Rightarrow 1/g(x)$ is convex
- □ g is convex and nonnegative and $p \ge 1 \Rightarrow g(x)^p$ is convex
- □ g is convex $\Rightarrow -\log(-g(x))$ is convex on {x|g(x) < 0}



Vector Composition

h: R^k → R, g_i: R → R f = h ∘ g = h(g₁(x), ..., g_k(x))
h and g are twice differentiable
dom g_i = R, dom h = R^k f'(x) = ∇h(g(x))^Tg'(x)
f''(x) = g'(x)^T∇²h(g(x))g'(x) + ∇h(g(x))^Tg''(x)



Vector Composition

 $\square h: \mathbf{R}^k \to \mathbf{R}, g_i: \mathbf{R} \to \mathbf{R}$ $f = h \circ g = h(g_1(x), \dots, g_k(x))$

h and g are twice differentiable

dom
$$g_i = \mathbf{R}$$
, dom $h = \mathbf{R}^k$

 $f^{\prime\prime}(x) = g^{\prime}(x)^{\mathsf{T}} \nabla^2 h(g(x)) g^{\prime}(x) + \nabla h(g(x))^{\mathsf{T}} g^{\prime\prime}(x)$

- f is convex, if $f''(x) \ge 0$
 - ✓ *h* is convex, *h* is nondecreasing in each argument, and g_i are convex
 - ✓ *h* is convex, *h* is nonincreasing in each argument, and g_i are concave



Vector Composition

h: R^k → R, g_i: R → R f = h ∘ g = h(g₁(x), ..., g_k(x))
h and g are twice differentiable
dom g_i = R, dom h = R^k f''(x) = g'(x)^T∇²h(g(x))g'(x) + ∇h(g(x))^Tg''(x))
f is concave, if f''(x) ≤ 0

✓ *h* is concave, *h* is nondecreasing in each argument, and g_i are concave

□ The general case is similar



- □ $h(z) = z_{[1]} + \dots + z_{[r]}, z \in \mathbb{R}^k, g_1, \dots, g_k$ are convex $h \circ g$ is convex
- $\square h(z) = \log(\sum_{i=1}^{k} e^{z_i}), g_1, \dots, g_k \text{ are convex} \Rightarrow h \circ g \text{ is convex}$
- $\square h(z) = \left(\sum_{i=1}^{k} z_{i}^{p}\right)^{1/p} \text{ on } \mathbf{R}_{+}^{k} \text{ is concave for } 0 \leq p \leq 1,$ and its extension is nondecreasing. If g_{i} is concave and nonnegative $\Rightarrow h \circ g =$ $\left(\sum_{i=1}^{k} g_{i}(x)^{p}\right)^{1/p}$ is concave
- □ Suppose $p \ge 1$, and $g_1, ..., g_k$ are convex and nonnegative. Then the function $\left(\sum_{i=1}^k g_i(x)^p\right)^{1/p}$ is convex



Minimization

□ f is convex in (x, y), C is convex (C ≠ Ø)

■ $g(x) = \inf_{y \in C} f(x, y)$ is convex if $g(x) > -\infty, \forall x \in \text{dom } g$

dom $g = \{x | (x, y) \in \text{dom } f \text{ for some } y \in C\}$

Proof by Epigraph

- epi $g = \{(x, t) | (x, y, t) \in \text{epi } f \text{ for some } y \in C\}$
- The projection of a convex set is convex.



Minimization

□ f is convex in (x, y), C is convex (C ≠ Ø)

■ $g(x) = \inf_{y \in C} f(x, y)$ is convex if $g(x) > -\infty, \forall x \in \text{dom } g$

dom $g = \{x | (x, y) \in \text{dom } f \text{ for some } y \in C\}$

Pointwise Supremum

 $\Box \forall y \in \mathcal{A}, f(x, y) \text{ is convex in } x$ $g(x) = \sup_{y \in \mathcal{A}} f(x, y)$ $\text{is convex with dom } g = \{x | (x, y) \in dom f \text{ for all } y \in \mathcal{A}, \sup_{y \in \mathcal{A}} f(x, y) < \infty\}$



Schur complement

$$f(x,y) = x^{T}Ax + 2x^{T}By + y^{T}Cy$$

$$\begin{bmatrix} A & B \\ B^{T} & C \end{bmatrix} \ge 0, A, C \text{ is symmetric } \Rightarrow f(x,y) \text{ is convex}$$

$$g(x) = \inf_{y} f(x,y) = x^{T} (A - BC^{\dagger}B^{T})x \text{ is convex}$$

 $\Rightarrow A - BC^{\dagger}B^{\top} \ge 0$, C^{\dagger} is the pseudo-inverse of C

Distance to a set

S is a convex nonempty set, f(x, y) = ||x - y|| is convex in (x, y)

•
$$g(x) = dist(x, S) = \inf_{y \in S} ||x - y||$$



Distance to farthest point of a set

$\bullet \quad C \subseteq \mathbf{R}^n$

$$f(x) = \sup_{y \in C} \|x - y\|$$

Distance to a set

S is a convex nonempty set, f(x, y) = ||x - y|| is convex in (x, y)

•
$$g(x) = dist(x, S) = \inf_{y \in S} ||x - y||$$



Affine domain
h(y) is convex
g(x) = inf {h(y)|Ay = x} is convex

Proof

$$f(x,y) = \begin{cases} h(y) & \text{if } Ay - x = 0\\ \infty & \text{otherwise} \end{cases}$$

•
$$f(x,y)$$
 is convex in (x,y)

 \blacksquare g is the minimum of f over y



Perspective of a function

 \Box $f: \mathbb{R}^n \to \mathbb{R}, g: \mathbb{R}^{n+1} \to \mathbb{R}$ defined as q(x,t) = tf(x/t)is the perspective of f dom $g = \{(x, t) | x/t \in \text{dom } f, t > 0\}$ f is convex \Rightarrow g is convex Proof $(x,t,s) \in \operatorname{epi} g \Leftrightarrow tf\left(\frac{x}{t}\right) \leq s$ $\Leftrightarrow f\left(\frac{\chi}{t}\right) \le \frac{S}{t}$ \Leftrightarrow (*x*/*t*,*s*/*t*) \in epi *f*

Perspective mapping preserve convexity



Perspective Functions

 $\square \text{ Perspective function } P: \mathbf{R}^{n+1} \to \mathbf{R}^n$

$$P(z,t) = \frac{z}{t}, \text{dom } P = \mathbf{R}^n \times \mathbf{R}_{++}$$

□ If $C \in \text{dom } P$ is convex, then its image $P(C) = \{P(x) | x \in C\}$

is convex

□ If $C \in \mathbb{R}^n$ is convex, the inverse image $P^{-1}(C) = \left\{ (x,t) \in \mathbb{R}^{n+1} \middle| \frac{x}{t} \in C, t \ge 0 \right\}$ is convex



Euclidean norm squared $f(x) = x^{\top}x$ $g(x,t) = t\left(\frac{x}{t}\right)^{\top}\left(\frac{x}{t}\right) = \frac{x^{\top}x}{t}, t > 0$

□ Composition with an Affine function *f*: R^m → R is convex *A* ∈ R^{m×n}, *b* ∈ R^m, *c* ∈ Rⁿ, *d* ∈ R
dom g = {x | c^Tx + d > 0, Ax+b / c^Tx+d ∈ dom f}
g(x) = (c^Tx + d)f(Ax+b / c^Tx+d) is convex



Outline

Basic Properties

- Definition
- First-order Conditions, Second-order Conditions
- Jensen's inequality and extensions
- Epigraph
- Operations That Preserve Convexity
 - Nonnegative Weighted Sums
 - Composition with an affine mapping
 - Pointwise maximum and supremum
 - Composition
 - Minimization
 - Perspective of a function
- □ Summary



Summary

Basic Properties

- Definition
- First-order Conditions, Second-order Conditions
- Jensen's inequality and extensions
- Epigraph
- Operations That Preserve Convexity
 - Nonnegative Weighted Sums
 - Composition with an affine mapping
 - Pointwise maximum and supremum
 - Composition
 - Minimization
 - Perspective of a function