

Data Mining for M.Sc. students, CS, Nanjing University Fall, 2014, Yang Yu

Lecture 2:

Data, measurements, and visualization

http://cs.nju.edu.cn/yuy/course_dm14ms.ashx





Data are collected by mapping entities in the domain of interest to symbolic representation by means of some **measurement** procedure, which associates the value of a variable with a **given property** of an entity.

[D. Hand et al., Principles of Data Mining]

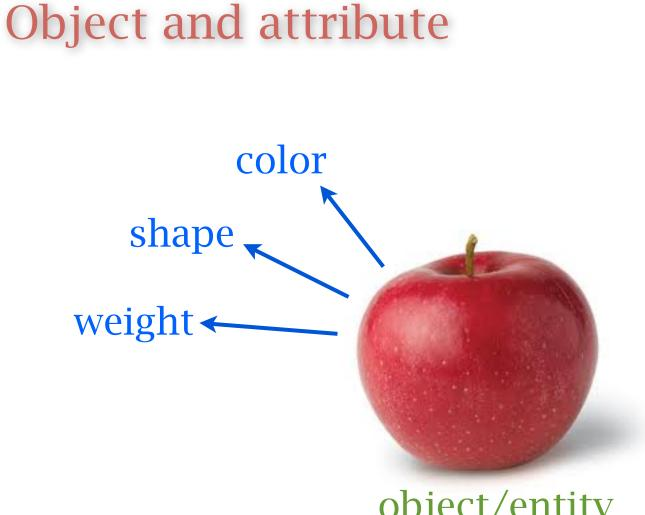
Object and attribute





object/entity

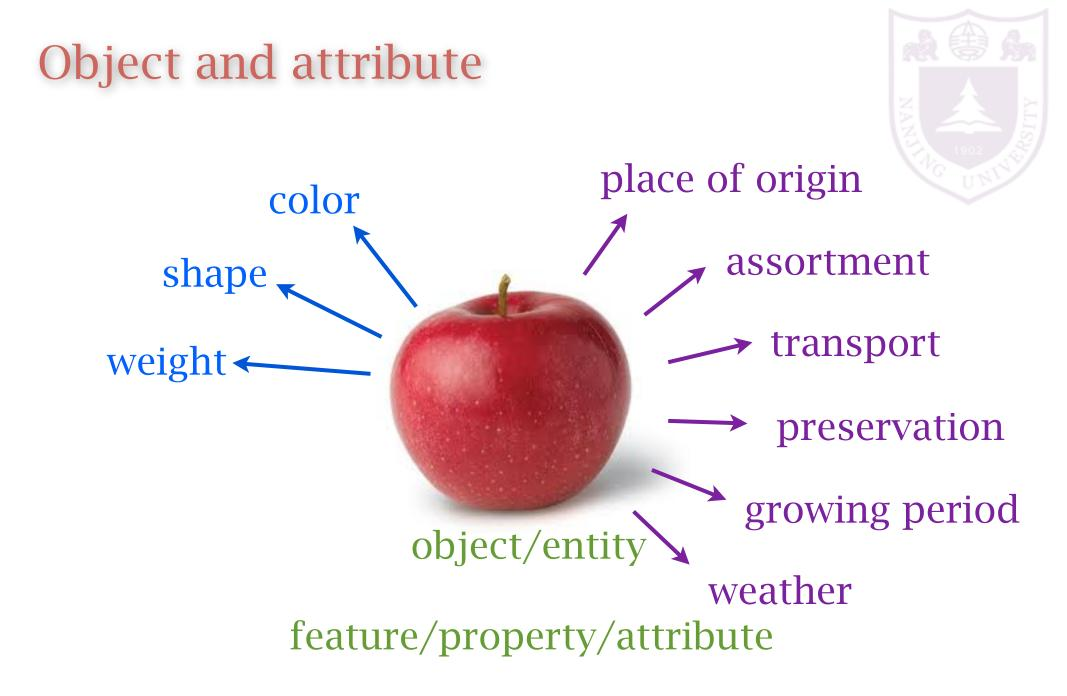
feature/property/attribute

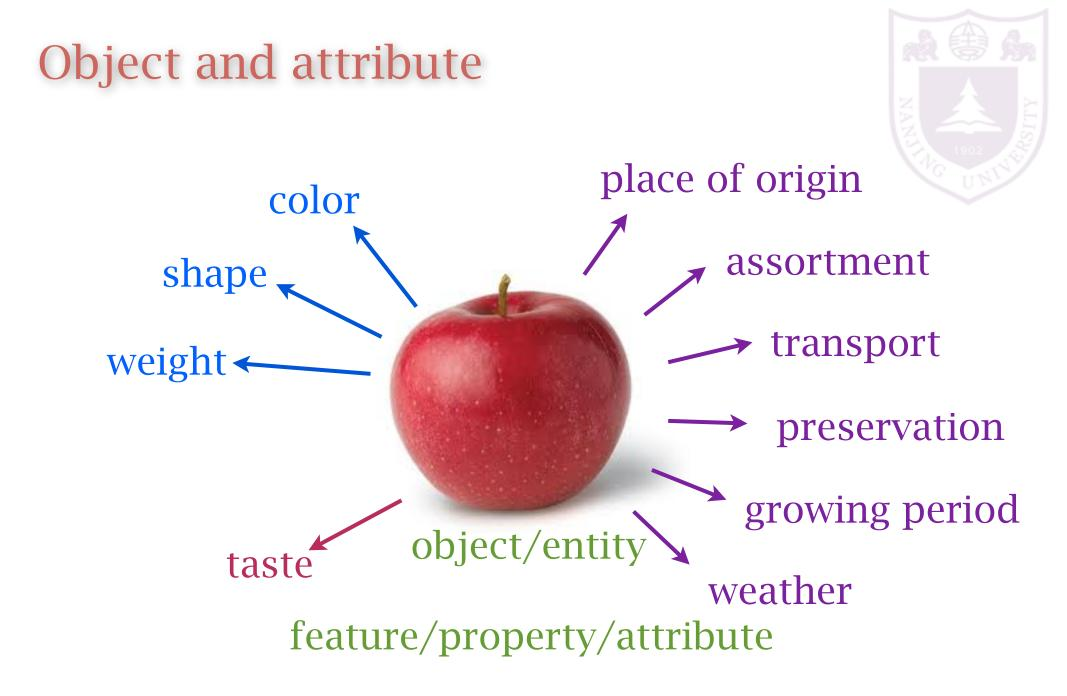


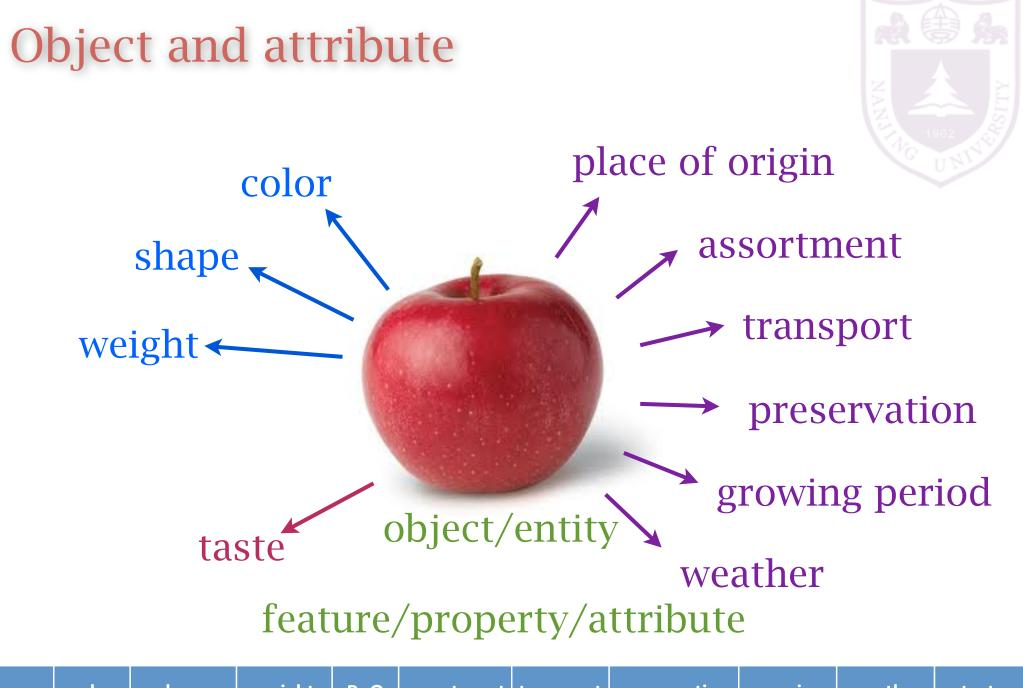


object/entity

feature/property/attribute







name	color	shape	weight	ΡοΟ	assortment	transport	preservation	growing	weather	taste
A1	red	round	200	Yantai	н	express	frozen	150	sunny	sweet

Data quality



Thread Nominal Price Flat or Minor Available diameter for 50 pitch diameter Head at factory Number Phillips Name (mm) tolerance (mm) shape screws outlet? in stock head? M4 0.7 4g 4 Pan \$10.08 Yes 276 Flat sufficient M5 0.8 5 \$13.89 183 4g Round Yes Both M6 1 5g 6 Button \$10.42 Yes 1043 Flat amount M8 1.25 8 Pan \$11.98 No 298 Phillips 5g M10 1.5 10 \$16.74 Yes 488 Phillips 6a Round of M12 1.75 7g 12 Pan \$18.26 No 998 Flat a good data set= M14 2 \$21.19 235 7g 14 No Phillips Round unbiased 2 M16 \$23.57 Yes 292 8g 16 Button Both M18 2.1 8g 18 Button \$25.87 No 664 Both sampled M20 2.4 8g 20 Pan \$29.09 Yes 486 Both 982 M24 2.55 9g 24 Round \$33.01 Yes Phillips data M28 2.7 10g 28 Button \$35.66 1067 Phillips No 434 M36 3.2 12g 36 \$41.32 Both Pan No M50 4.5 15g 50 Pan \$44.72 No 740 Flat

sufficient features

noise free

garbage in garbage out

data from http://www.alistapart.com/articles/zebrastripingdoesithelp/



- Nominal
- Ordinal
- Numerical

why should we care about the type proper description proper approach



Nominal / categorical / discrete:

The values of the attribute are only **symbols**, which is used to distinguish each other.

- Finite number of candidates
- No order information
- No algebraic operation can be conducted







Ordinal:

The values of the attribute is to indicate certain **ordering relationship** resided in the attribute.

- Order is more important than value!
- No algebraic operation can be conducted except those related to sorting.





Numerical / real:

The values of the attribute is to indicate the **quantity** of some predefined unit.

- There should be a basic unit.
- The value is how many copies of the basic unit
- Some algebraic operation can be conducted w.r.t the meaning of the attribute

e.g., 4 km = 4 * 1km 4 km is twice as longer as 2 km



Data transformation



- Legitimate transformation
- Normalization
- Transformation of attribute type

why should we care about transformation

Legitimate transformation



- Nominal scale: Bijective mapping (=)
- Ordinal scale: Monotonic increasing (<)

e.g., $\{1,2,3\} \rightarrow \{2,6,10\}$

- Ratio scale: Multiplication (*)
- Interval scale:
 Affine (*, +)

e.g., 2 → 20

e.g., 1 → 4

e.g., 2 → 21

Normalization

Normalization is to scale the (numerical) attribute values to some specified range

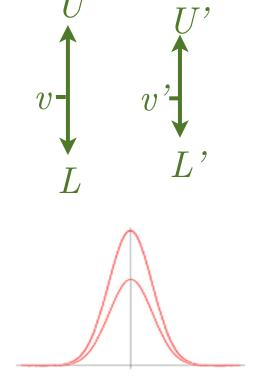
min-max normalization

$$v' = \frac{v - L}{U - L}(U' - L') + L'$$

out of bound risk

z-score normalization

$$v' = rac{v-\mu}{\sigma}$$
 μ -- mean σ^2 -- variance



• decimal scaling normalization $v' = \frac{v}{10^j}$ j is the smallest integer such that $\max\{|v'|\} \le 1$



discretization: numerical --> nominal/ordinal

Natural partitioning (unsupervised):

- The 3-4-5 rule: For the most significant digit,
- if it covers {3,6,7,9} distinct values then divide it into 3 equi-width interval;
- if it covers {2,4,8} distinct values then divide it into 4 equi-width interval;
- if it covers {1,5,10} distinct values then divide it into 5 equi-width interval







discretization: numerical --> nominal/ordinal

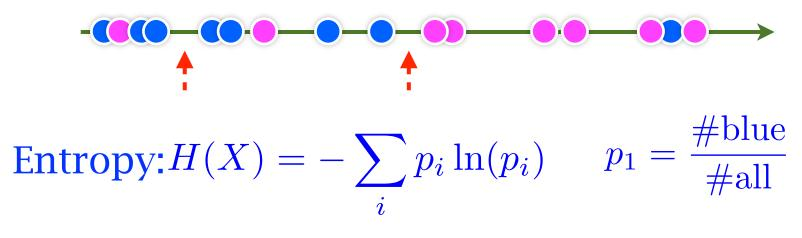
Entropy-based discretization (supervised):





discretization: numerical --> nominal/ordinal

Entropy-based discretization (supervised):



Entropy after split: $I(X; \text{split}) = \frac{\# \text{left}}{\# \text{all}} H(\text{left}) + \frac{\# \text{right}}{\# \text{all}} H(\text{right})$

Information gain:

 $Gain(X; split) = H(X) - I(X; split) > \theta$

Information Gain



 $I(y,b) = D_{KL}(p(y,b) \parallel p(y)p(b))$ $= \int_{\mathcal{B}} \int_{\mathcal{D}} p(y|b)p(b)\log p(y|b) \,\mathrm{d}y \,\mathrm{d}b$ $-\int_{\mathcal{B}}\int_{\mathcal{Y}}p(y,b)\log p(y)\,\mathrm{d}y\,\mathrm{d}b$ $= H_y - \sum p(b) H_{y|b}.$ $b \in \{L, R\}$

continuous-lization: nominal --> continuous/ordinal



How to assign values to nominal symbols?

continuous-lization:
nominal --> continuous/ordinal



 red
 -> 1

 orange
 -> 2

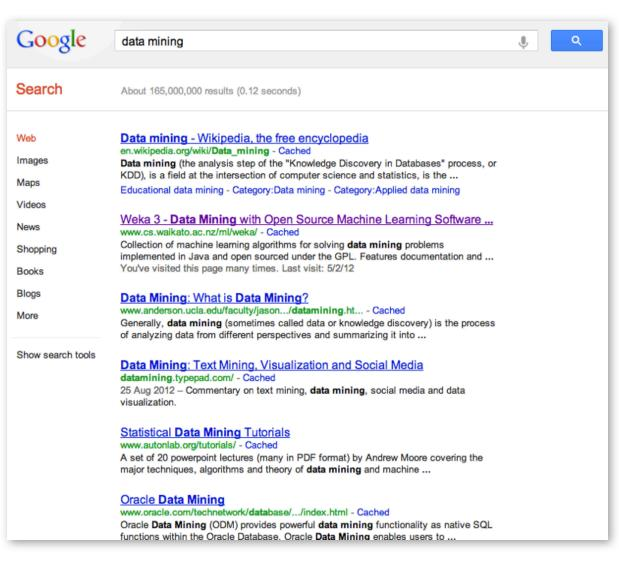
 green
 -> 8

 blue
 -> 10



Similarity and distance

Similarity is an essential concept in DM *distance* is a commonly used similarity



What is distance

ving

distance is a function of two objects satisfying

- Non-negativity: $d(i,j) \ge 0, d(i,i) = 0$

- Symmetry: d(i,j) = d(j,i)

- Triangle inequality: $d(i, j) \le d(i, k) + d(k, j)$

Minkowski distance: order *p* (*p*-norm) $\boldsymbol{x} = (x_1, x_2, \dots, x_n) \in \mathbb{R}^n$

$$d(\boldsymbol{x}, \boldsymbol{y}) = \left(\sum_{i=1}^{n} |x_i - y_i|^p\right)^{\frac{1}{p}}$$

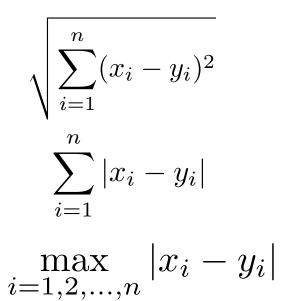
special cases:

p=2: Euclidean distance

p=1: Manhattan distance

 $p \rightarrow +\infty$:







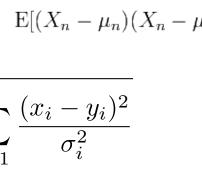
weighted Minkowski distance:

$$d(\boldsymbol{x}, \boldsymbol{y}) = \left(\sum_{i=1}^{n} \boldsymbol{w_i} |x_i - y_i|^p\right)^{\frac{1}{p}}$$

Mahalanobis distance:

$$\begin{aligned}
d(\boldsymbol{x}, \boldsymbol{y}) &= \left((\boldsymbol{x} - \boldsymbol{y})^{\top} \Sigma^{-1} (\boldsymbol{x} - \boldsymbol{y}) \right)^{\frac{1}{2}} \\
& \Sigma = \begin{bmatrix}
E[(X_1 - \mu_1)(X_1 - \mu_1)] & E[(X_1 - \mu_1)(X_2 - \mu_2)] & \cdots & E[(X_1 - \mu_1)(X_n - \mu_n)] \\
E[(X_2 - \mu_2)(X_1 - \mu_1)] & E[(X_2 - \mu_2)(X_2 - \mu_2)] & \cdots & E[(X_2 - \mu_2)(X_n - \mu_n)] \\
& \vdots & \ddots & \vdots \\
E[(X_n - \mu_n)(X_1 - \mu_1)] & E[(X_n - \mu_n)(X_2 - \mu_2)] & \cdots & E[(X_n - \mu_n)(X_n - \mu_n)]
\end{aligned}$$

 $\Sigma = I$: Euclidean distance Σ is diagonal: normalized Euclidean $\sqrt{\sum_{i=1}^{n} \frac{(x_i - x_i)^2}{\sigma}}$





Distances/similarities for binary strings:

- Hamming distance

d(01010, 01001) = 2

- Matching coefficient

$$Sim = \frac{n_{1,1} + n_{0,0}}{n_{1,1} + n_{0,0} + n_{1,0} + n_{0,1}}$$

- Jaccard coefficient

$$J = \frac{n_{1,1}}{n_{1,1} + n_{1,0} + n_{0,1}}$$

- Dice coefficient

$$D = \frac{2n_{1,1}}{2n_{1,1} + n_{1,0} + n_{0,1}}$$

<i>n</i> _{0,0}	<i>n</i> _{0,1}
$n_{1,0}$	<i>n</i> _{1,1}



Dealing with nominal attributes

- convert to binary attributes

apple (0,0,1) orange (0,1,0) banana (1,0,0)

- VDM (value difference metric)

#instances having value *x* in class *c*

$$\text{#instances having value x in class } c$$
$$\text{#instances having value x in class } c$$
$$\text{#instances having value x}$$
$$\text{VDM}(x, y) = \sum_{c=1}^{C} \left| \frac{N_{a,x,c}}{N_{a,x}} - \frac{N_{a,y,c}}{N_{a,y}} \right|^{q}$$
[Wilson & Martines, JAIR'97]

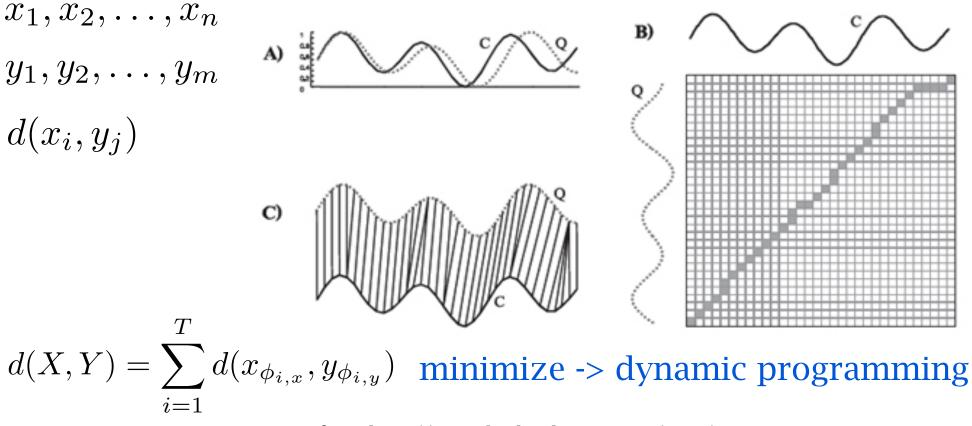
"China is like India more than Australia, since they both have large population."



Similarity for time series data:

Dynamic Time Wrapping (DTW): minimize the sum of distances of the matched points





pic from http://www.ibrahimkivanc.com/post/Dynamic-Time-Warping.aspx

Why visualization

Data visualization is an important way for identifying deep relationship

- Pros
 - straight-forward
 - usually interactive
 - ideal for sifting through data to find unexpected relation
- Cons
 - requires special people to read the results to find unexpected relation
 - might not be good for large data sets, too many details may shade the interesting patterns





- The brain processes visual information 60,000 times faster than text.
- 90 percent of information that comes to the brain is visual.
- 40 percent of all nerve fibers connected to the brain are linked to the retina.

@DATA

october, normal, gt-norm, norm, yes, same-lst-yr, low-areas, pot-severe, none, 90-100, abnorm, abnorm, absent, dna, dna, absent, absent, absent, abnorm, no, above-sec-nde, brown, present, firm-and-dry, absent, none, absent, norm, dna, norm, absent, absent, norm, absent, norm, diaporthe-stem-canker august, normal, gt-norm, norm, yes, same-lst-two-yrs, scattered, severe, fungicide, 80-89, abnorm, abnorm, absent, dna, dna, absent, absent, absent, abnorm, yes, above-sec-nde, brown, present, firm-and-dry, absent, none, absent, norm, dna, norm, absent, absent, norm, absent, norm, diaporthe-stem-canker july, normal, gt-norm, norm, yes, same-lst-yr, scattered, severe, fungicide, lt-80, abnorm, abnorm, absent, dna, dna, absent, absent, absent, abnorm, yes, above-sec -nde, dna, present, firm-and-dry, absent, none, absent, norm, dna, norm, absent, absent, norm, absent, norm, diaporthe-stem-canker july, normal, gt-norm, norm, yes, same-lst-yr, scattered, severe, none, 80-89, abnorm, abnorm, absent, dna, dna, absent, absent, absent, abnorm, yes, above-secnde, dna, present, firm-and-dry, absent, none, absent, norm, dna, norm, absent, absent, norm, absent, norm, diaporthe-stem-canker october, normal, gt-norm, norm, yes, same-lst-two-yrs, scattered, pot-severe, none, lt-80, abnorm, abnorm, absent, dna, dna, absent, absent, absent, abnorm, yes, above-sec-nde, brown, present, firm-and-dry, absent, none, absent, norm, dna, norm, absent, absent, norm, absent, norm, diaporthe-stem-canker september, normal, gt-norm, norm, yes, same-lst-sev-yrs, scattered, pot-severe, none, 80-89, abnorm, abnorm, absent, dna, dna, absent, absent, absent, abnorm, yes, above-sec-nde, dna, present, firm-and-dry, absent, none, absent, norm, dna, norm, absent, absent, norm, absent, norm, diaporthe-stem-canker september, normal, gt-norm, norm, yes, same-lst-two-yrs, scattered, pot-severe, fungicide, 90-100, abnorm, abnorm, absent, dna, dna, absent, absent abnorm, no, above-sec-nde, brown, present, firm-and-dry, absent, none, absent, norm, dna, norm, absent, absent, norm, absent, norm, diaporthe-stem-canker august, normal, gt-norm, norm, no, same-lst-yr, scattered, pot-severe, none, lt-80, abnorm, abnorm, absent, dna, dna, absent, absent, absent, abnorm, yes, abovesec-nde, brown, present, firm-and-dry, absent, none, absent, norm, dna, norm, absent, absent, norm, absent, norm, diaporthe-stem-canker october, normal, gt-norm, norm, yes, same-lst-sev-yrs, scattered, pot-severe, fungicide, 80-89, abnorm, abnorm, absent, dna, dna, absent, absent, absent, abnorm, yes, above-sec-nde, brown, present, firm-and-dry, absent, none, absent, norm, dna, norm, absent, absent, norm, absent, norm, diaporthe-stem-canker august, normal, gt-norm, norm, yes, same-lst-two-yrs, scattered, severe, none, lt-80, abnorm, abnorm, absent, dna, dna, absent, absent, absent, abnorm, yes, above-sec-nde, brown, present, firm-and-dry, absent, none, absent, norm, dna, norm, absent, absent, norm, absent, norm, diaporthe-stem-canker october, normal, lt-norm, gt-norm, yes, same-lst-yr, whole-field, pot-severe, fungicide, 90-100, abnorm, abnorm, absent, dna, dna, absent, absent, absent, abnorm, yes, absent, tan, absent, absent, absent, black, present, norm, dna, norm, absent, absent, norm, absent, norm, charcoal-rot august, normal, lt-norm, norm, no, same-lst-yr, whole-field, pot-severe, fungicide, 80-89, abnorm, abnorm, absent, dna, dna, absent, absent, absent, abnorm, no, absent, tan, absent, absent, absent, black, present, norm, dna, norm, absent, absent, norm, absent, norm, charcoal-rot july, normal, It-norm, norm, yes, same-lst-yr, upper-areas, pot-severe, none, 90-100, abnorm, abnorm, absent, dna, dna, absent, absent, absent, abnorm, yes, absent, tan, absent, absent, absent, black, present, norm, dna, norm, absent, absent, norm, absent, norm, charcoal-rot october, normal, It-norm, norm, no, same-lst-sev-yrs, whole-field, pot-severe, fungicide, 90-100, abnorm, abnorm, absent, dna, dna, absent, absent abnorm, yes, absent, tan, absent, absent, absent, black, present, norm, dna, norm, absent, absent, norm, absent, norm, charcoal-rot october, normal, lt-norm, gt-norm, yes, same-lst-yr, whole-field, pot-severe, fungicide, 80-89, abnorm, abnorm, absent, dna, dna, absent, absent, absent, abnorm, yes, absent, tan, absent, absent, absent, black, present, norm, dna, norm, absent, absent, norm, absent, norm, charcoal-rot september, normal, lt-norm, gt-norm, no, same-lst-sev-yrs, whole-field, pot-severe, fungicide, lt-80, abnorm, abnorm, absent, dna, dna, absent, absent abnorm, yes, absent, tan, absent, absent, absent, black, present, norm, dna, norm, absent, absent, norm, absent, norm, charcoal-rot october, normal, It-norm, qt-norm, no, diff-lst-year, upper-areas, pot-severe, none, 90-100, abnorm, abnorm, absent, dna, dna, absent, absent, absent, abnorm, no,

@DATA

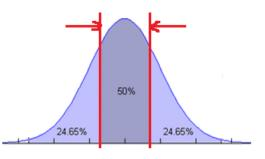
october, normal, gt-norm, norm, yes, same-lst-yr, low-areas, pot-severe, none, 90-100, abnorm, abnorm, absent, dna, dna, absent, absent, absent, abnorm, no, above-sec-nde, brown, present, firm-and-dry, absent, none, absent, norm, dna, norm, absent, absent, norm, absent, norm, diaporthe-stem-canker august, normal, gt-norm, norm, yes, same-lst-two-yrs, scattered, severe, fungicide, 80-89, abnorm, abnorm, absent, dna, dna, absent, absent, absent, abnorm, yes, above-sec-nde, brown, present, firm-and-dry, absent, none, absent, norm, dna, norm, absent, absent, norm, absent, norm, diaporthe-stem-canker july, normal, gt-norm, norm, yes, same-lst-yr, scattered, severe, fungicide, lt-80, abnorm, abnorm, absent, dna, dna, absent, absent, absent, abnorm, yes, above-sec -nde, dna, present, firm-and-dry, absent, none, absent, norm, dna, norm, absent, absent, norm, absent, norm, diaporthe-stem-canker july, normal, gt-norm, norm, yes, same-lst-yr, scattered, severe, none, 80-89, abnorm, abnorm, absent, dna, dna, absent, absent, absent, abnorm, yes, above-secnde, dna, present, firm-and-dry, absent, none, absent, norm, dna, norm, absent, absent, norm, absent, norm, diaporthe-stem-canker october, normal, gt-norm, norm, yes, same-lst-two-yrs, scattered, pot-severe, none, lt-80, abnorm, abnorm, absent, dna, dna, absent, absent, absent, abnorm, yes, above-sec-nde, brown, present, firm-and-dry, absent, none, absent, norm, dna, norm, absent, absent, norm, absent, norm, diaporthe-stem-canker september, normal, gt-norm, norm, yes, same-lst-sev-yrs, scattered, pot-severe, none, 80-89, abnorm, abnorm, absent, dna, dna, absent, absent, absent, abnorm, yes, above-sec-nde, dna, present, firm-and-dry, absent, one, absent, norm, dp norm, absent, norm, absent, norm, diaporthe-stem-canker september, normal, gt-norm, norm, yes, same-lst-twoattered, pot-sev ngicide, 90-100, abnorm, abnorm, absent, dna, dna, absent, absent, absent, abnorm, no, above-sec-nde, brown, present, firm-and-dr, , norm, dna, norm, absent, absent, norm, absent, norm, diaporthe-stem-canker nt, none, august, normal, gt-norm, norm, no, same-lst-yr, scattered, p rt-80, abnorm, abnorm, absent, dna, dna, absent, absent, absent, abnorm, yes, aboveere, sec-nde, browing meet, fire-and-dry, bsent, none, arse orm, alent, absent, normalent, norm, dapethe-stem-canker പ october, normal, t-nc m n r Ses, st n Se-sev ren f/m c 🔍 8 -8 , 🗢 pr 1, bn/ m 🗢 se t, 1/ d 1, it ent, absent, absent, abnorm, C tere yes, above-sec-r, the third of the second seco august, normal, gt-norm, norm, yes, same-lst-two-yrs, scatt severe, It-80, abnorm, abnorm, absent, dna, dna, absent, absent, absent, abnorm, yes, above-sec-nde, brown, present, firm-and-dry, absent, ng orm, absent, absent, norm, absent, norm, diaporthe-stem-canker sent, norm, october, normal, lt-norm, gt-norm, yes, same-lst-yr, w eld, pot-severe, to de, 90-100, abnorm, abnorm, absent, dna, dna, absent, absent, absent, abnorm, yes, absent, tan, absent, absent, absent, black, present, norm, dna, norm, absent, absent, norm, absent, norm, charcoal-rot august, normal, It-norm, norm, no, same-Ist-yr, whole-field, pot-severe, fungicide, 80-89, abnorm, abnorm, absent, dna, dna, absent, absent, absent, abnorm, no, absent, tan, absent, absent, absent, black, present, norm, dna, norm, absent, absent, norm, absent, norm, charcoal-rot july, normal, It-norm, norm, yes, same-lst-yr, upper-areas, pot-severe, none, 90-100, abnorm, abnorm, absent, dna, dna, absent, absent, absent, abnorm, yes, absent, tan, absent, absent, absent, black, present, norm, dna, norm, absent, absent, norm, absent, norm, charcoal-rot october, normal, It-norm, norm, no, same-lst-sev-yrs, whole-field, pot-severe, fungicide, 90-100, abnorm, abnorm, absent, dna, dna, absent, absent abnorm, yes, absent, tan, absent, absent, absent, black, present, norm, dna, norm, absent, absent, norm, absent, norm, charcoal-rot october, normal, lt-norm, gt-norm, yes, same-lst-yr, whole-field, pot-severe, fungicide, 80-89, abnorm, abnorm, absent, dna, dna, absent, absent, absent, abnorm, yes, absent, tan, absent, absent, absent, black, present, norm, dna, norm, absent, absent, norm, absent, norm, charcoal-rot september, normal, lt-norm, gt-norm, no, same-lst-sev-yrs, whole-field, pot-severe, fungicide, lt-80, abnorm, abnorm, absent, dna, dna, absent, absent abnorm, yes, absent, tan, absent, absent, absent, black, present, norm, dna, norm, absent, absent, norm, absent, norm, charcoal-rot october, normal, It-norm, gt-norm, no, diff-lst-year, upper-areas, pot-severe, none, 90-100, abnorm, abnorm, absent, dna, dna, absent, absent, absent, abnorm, no,

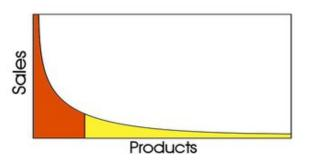
What to visualize



Displaying single attribute/property

mean, median, quartile, percentile, mode, variance, interquartile range, skewness

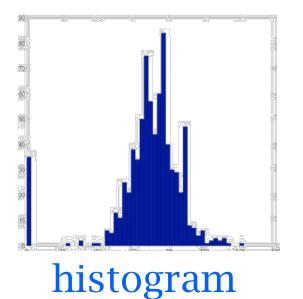




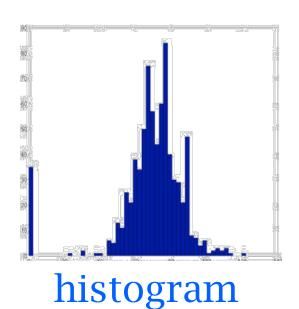
- Displaying the relationships between two attributes
- Displaying the relationships between multiple attributes
- Displaying important structure of data in a reduced number of dimensions

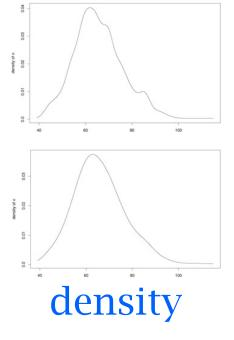
Displaying single attribute



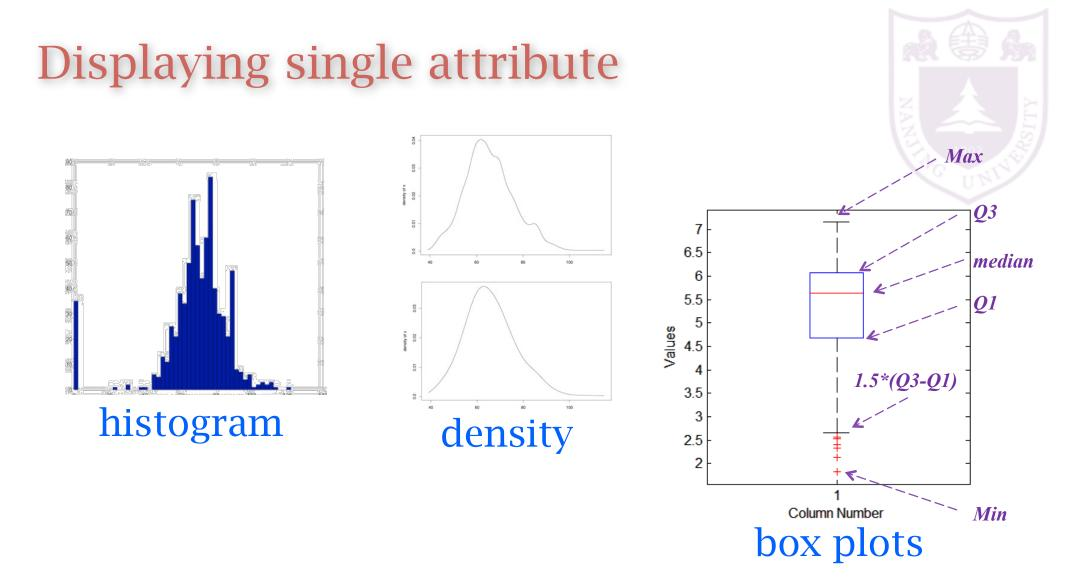


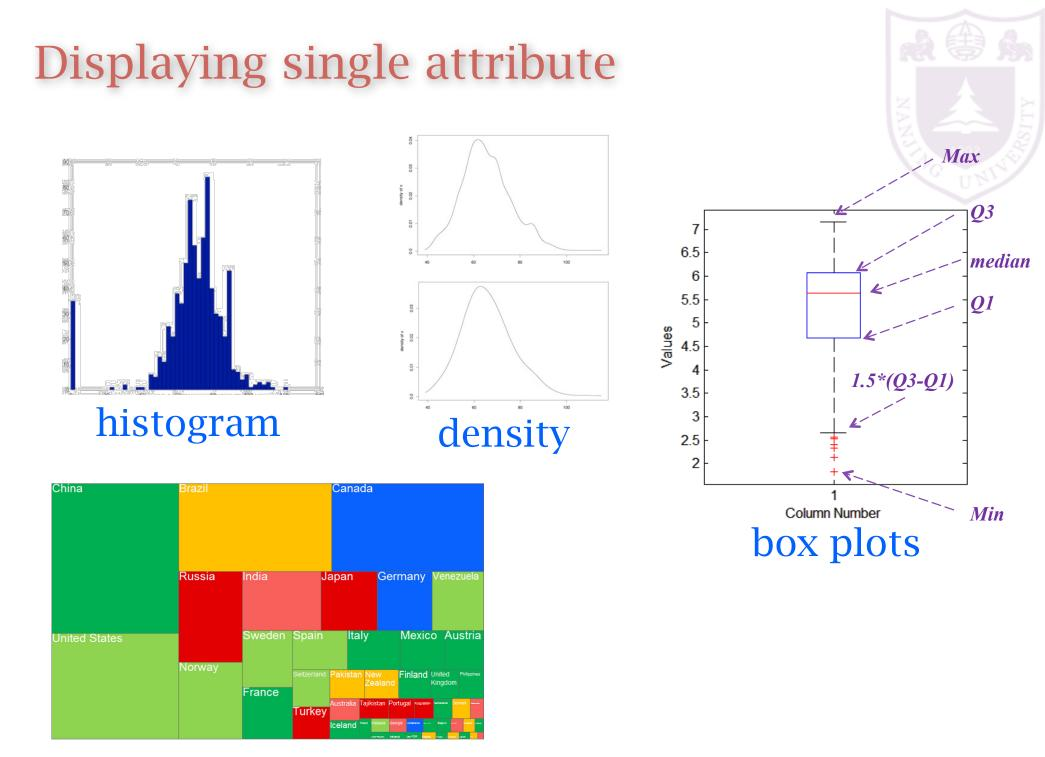
Displaying single attribute







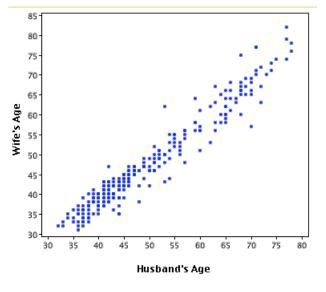




treemap

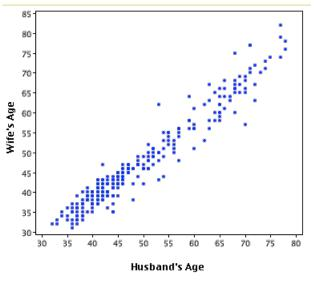
Displaying pair of attributes



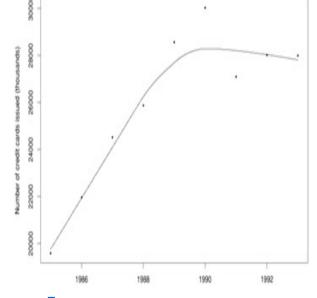


Scatter plot

Displaying pair of attributes



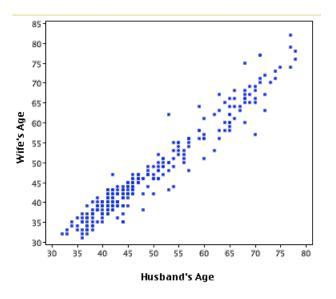
Scatter plot



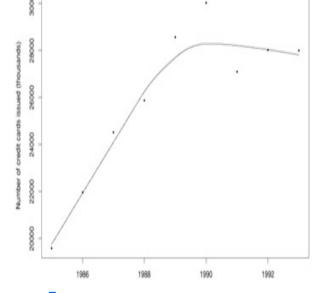
loess curve



Displaying pair of attributes

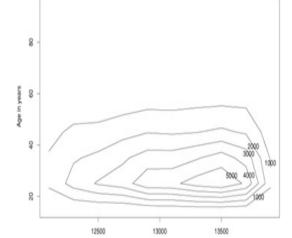


Scatter plot

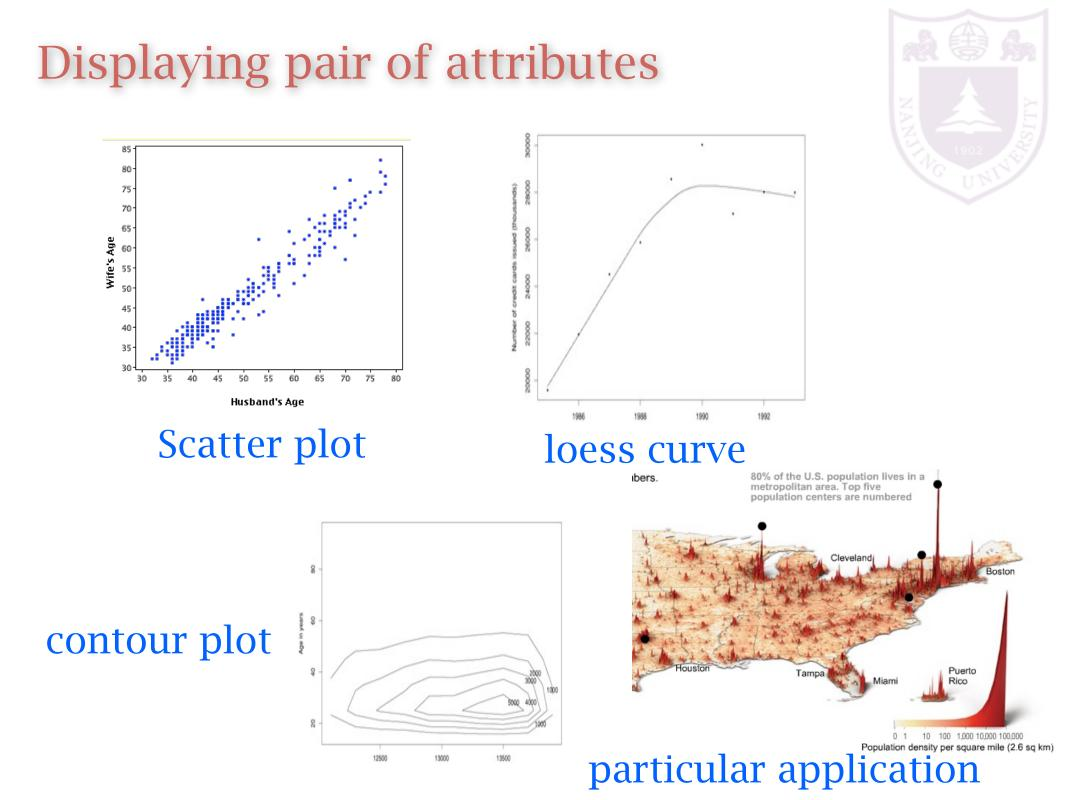



loess curve

contour plot











trellis plot (conditional scatter plot)






trellis plot (conditional scatter plot)



scatterplot matrix





Cycle Cycle Minmem Minmem Cycle Cycl

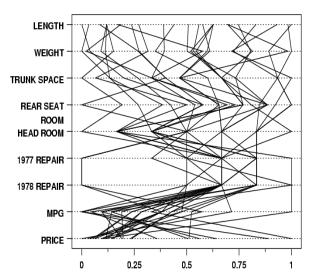
100 250

15000


trellis plot (conditional scatter plot)

scatterplot matrix


parallel coordinates plot





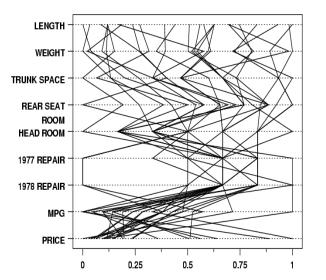



trellis plot (conditional scatter plot)



scatterplot matrix

parallel coordinates plot

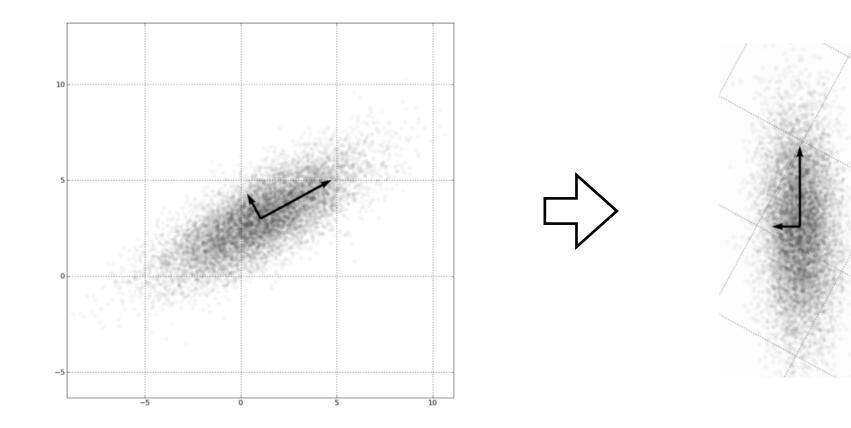






Dimension reduction

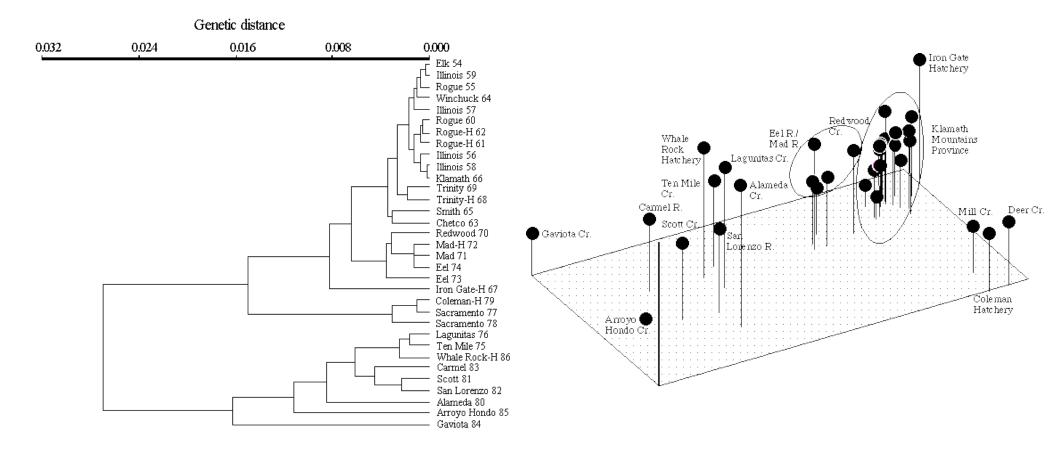
- Principle Component Analysis (PCA)





Dimension reduction

- Multi-dimensional Scaling (MDS)



NANSING UNITED

pic from http://www.nwfsc.noaa.gov/publications/techmemos/

Dimension reduction

- Manifold learning

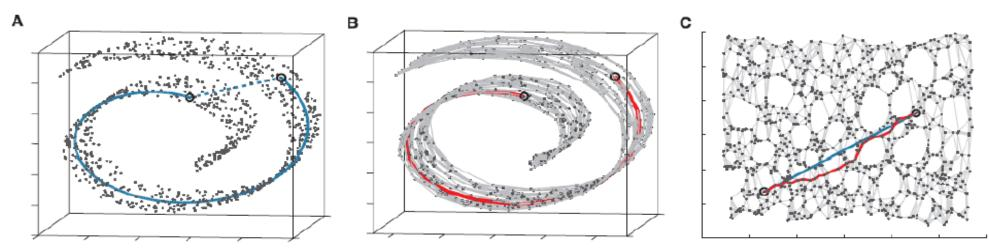



Fig. 3. The "Swiss roll" data set, illustrating how Isomap exploits geodesic paths for nonlinear dimensionality reduction. (A) For two arbitrary points (circled) on a nonlinear manifold, their Euclidean distance in the high-dimensional input space (length of dashed line) may not accurately reflect their intrinsic similarity, as measured by geodesic distance along the low-dimensional manifold (length of solid curve). (B) The neighborhood graph *G* constructed in step one of Isomap (with K = 7 and N =

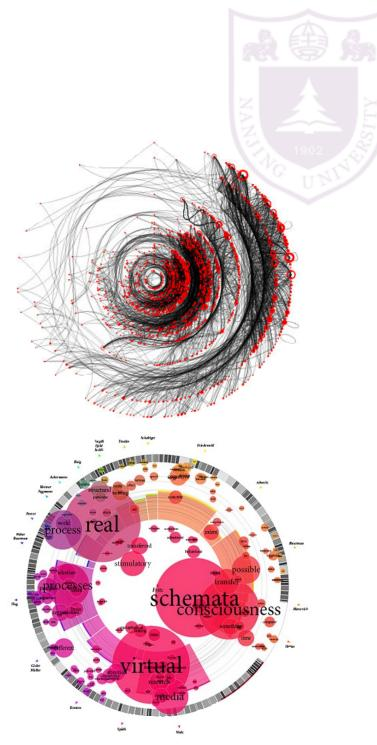
1000 data points) allows an approximation (red segments) to the true geodesic path to be computed efficiently in step two, as the shortest path in G. (C) The two-dimensional embedding recovered by Isomap in step three, which best preserves the shortest path distances in the neighborhood graph (overlaid). Straight lines in the embedding (blue) now represent simpler and cleaner approximations to the true geodesic paths than do the corresponding graph paths (red).

www.sciencemag.org SCIENCE VOL 290 22 DECEMBER 2000



Displaying link relationship





pic from <u>http://www.smashingmagazine.com/2007/08/02/data-visualization-modern-approaches/</u>





min-max规范化为何会有数据出界的风险?

基于信息熵(entropy)的离散化方法是否需要监督信息 (supervised or unsupervised)?

当p=0.5时Minkowski距离 $\left(\sum_{i=1}^{n} |x_i - y_i|^{0.5}\right)^2$ 是否仍然 是距离(distance)?





Learning from Data: to section 3

Machine Learning Foundation: to section 2